



ez-Track

Rapid Fluorescent Assay for the TDM* of Biologics

Simple

• 1 step to result

Fast

- 10 min for drug measurement
- 12 min for ADAb measurement

Flexible

- Whole blood (Capillary / Venous)**
- Serum
- Plasma

Reliable

- Excellent correlation with i-Tracker → and USA TRACKER[★] reference kits
- Calibrated on NIBSC/WHO international standards**
- Validated on princeps and biosimilars
 - * Therapeutic Drug Monitoring
 - ** depending on test: refer to the instruction for use

Please check regulatory status in your country.

Not for in vitro diagnostic use in Australia unless first included in the Australian Register of Therapeutic Goods.





Time Resolved Fluorescence technology

Connectable to the LIS

Friendly user interface

Compact and lightweight

Simple and quick test procedure

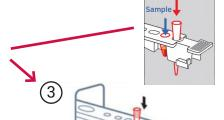




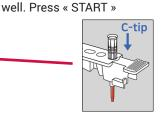
Dispense 100 µL of sample (serum or plasma) on the sample well



Insert the cartridge into the holder

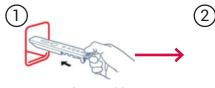






The result is obtained in 10 to 12 minutes

Whole blood



Insert the cartridge into the holder



Collect capillary blood using C-tip (provided in the kit)

MEASUREMENT RANGE

Drug

Infliximab 0,2 – 50 μg/mL

Adalimumab 0,2 – 50 μg/mL

Golimumab 0,2 – 30 µg/mL

Anti-Drug Antibodies

Anti-Infliximab 4 - 250 AU/mL

Anti-Adalimumab 3 - 200 AU/mL

Anti-Golimumab 2 - 40 ng/mL

Anti-Infliximab Total Ab 8 - 250 AU/mL

_	_		
ez-	Irac	$H \in \mathcal{M}_{\bullet}$	

Reference	Designation	Packaging
ETx 002-24	ez-Tracker Drug	24 tests
ETx 003-24	ez-Tracker Anti-Drug Antibodies	24 tests
ETI 003T-24	ez-Tracker Anti-Infliximab Total Ab	24 tests
ETx 002-C / ETx 003-C	ez-Tracker Drug / ADAb Controls	2 x 1 mL
ETx 002-CAL / ETx 003-CAL	ez-Tracker Drug / ADAb Calibrators	2 x 1 mL

x = Infliximab / Adalimumab / Golimumab / Vedolizumab / Ustekinumab / Etanercept*

^{*}Available soon





Boditech (Republic of Korea)

14 rue Ambroise Croizat 77183 Croissy Beaubourg France **C €** Pictures may differ from actual products.

Phone: +33 (0) 1 64 62 10 12 Fax: +33 (0) 1 64 62 09 66 info@theradiag.com www.theradiag.com

